

Oracle Corporation (ORCL) Earning Report Outlook

Myrtle Investment Strategies Myrtleinvstmentstrategies.com

Contents

4	Summary
7	Analysis Fundamental Technical
9	Financial Statements Balance Sheet Income Statement Cash Flow
10	Disclaimers

Summary

Oracle Corporation is a multinational technology company that provides a wide range of software, hardware, and cloud-based solutions to enterprise customers worldwide. This report aims to provide an overview of Oracle's core operations, along with an analysis of its recent financial performance through the examination of its income statement, balance sheet, and cash flow.

Oracle Corporation offers a comprehensive suite of products and services, including database management systems, enterprise software applications, cloud infrastructure, and platform services. Its primary focus is on helping organizations manage and optimize their data, streamline business processes, and drive innovation. In terms of its income statement, Oracle has exhibited strong financial performance in recent years. The company has consistently generated substantial revenues from its diverse product portfolio, driven by strong demand for its cloud-based solutions and software licenses. Oracle's revenue growth has been primarily driven by its Cloud Services and License Support segment, which provides ongoing support and maintenance for its software products. This segment contributes a significant portion of the company's overall revenue and has shown robust growth due to increased adoption of cloud-based solutions by enterprises.

The company's operating expenses, including research and development, sales and marketing, and general and administrative costs, have remained relatively stable. Oracle continues to invest in research and development to enhance its existing products and develop new solutions, ensuring its competitive edge in the industry. Net income, a key indicator of profitability, has consistently been positive for Oracle. The company's ability to generate healthy profits reflects its strong market position and successful execution of its business strategy. Oracle's balance sheet showcases its financial position, including its assets, liabilities, and shareholders' equity. The company holds a significant amount of cash and cash equivalents, which provides liquidity and supports its ongoing operations and strategic initiatives.

The company's assets primarily comprise investments in property, plant, and equipment, as well as intangible assets such as software licenses and patents. These assets play a crucial role in delivering its products and services. Oracle's liabilities include both short-term and long-term obligations, such as accounts payable, accrued expenses, and long-term debt. The company manages its debt levels prudently to ensure financial stability and flexibility. Cash

Myrtle Investment Strategies Myrtleinvstmentstrategies.com

flow analysis is vital in evaluating a company's financial health. Oracle has consistently demonstrated positive cash flows from operating activities, indicating its ability to generate cash through its core business operations.

The company has also been investing significantly in capital expenditures, including the development of data centers and other infrastructure to support its cloud services. This investment reflects Oracle's commitment to expanding its cloud business and capturing market share. Oracle's cash flows from financing activities mainly involve debt repayment, dividends, and share repurchases. The company has a history of returning value to its shareholders through dividends and share buybacks. The company's cash position and positive cash flows provide Oracle with the financial resources to pursue strategic initiatives, acquisitions, and research and development projects to drive future growth.

Oracle faces competition from various technology companies, both established players and emerging startups. The company continues to invest in research and development to innovate and maintain its competitive edge in the rapidly evolving technology landscape. Recent strategic moves by Oracle include expanding its cloud infrastructure capabilities, forging strategic partnerships, and acquiring companies to strengthen its product portfolio and expand its customer base. Despite its solid financial performance, Oracle faces challenges such as changing customer preferences, evolving industry dynamics, and intense competition. The company must continue to adapt and innovate to stay ahead in the market.

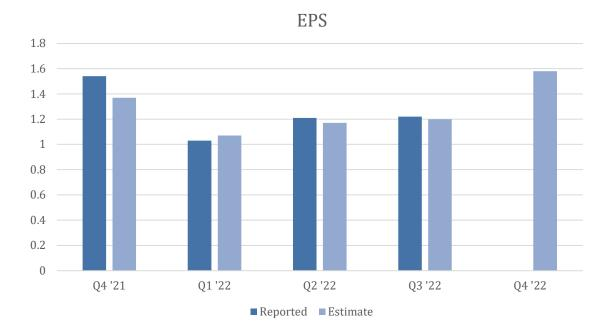
Oracle has a strong market presence and a large customer base, which includes organizations from various industries such as finance, healthcare, manufacturing, and retail. Its reputation for providing reliable and scalable solutions has enabled it to establish long-term relationships with customers globally. The company's focus on cloud-based solutions has positioned it well in the growing market for cloud services. Oracle's extensive product portfolio, combined with its infrastructure-as-a-service (IaaS), platform-as-a-service (PaaS), and softwareas-a-service (SaaS) offerings, allows it to cater to the diverse needs of businesses of all sizes. Oracle's recent financial performance has been positive, with consistent revenue growth and profitability. The company's ability to adapt to changing market demands, expand its cloud offerings, and invest in innovative technologies has contributed to its success. Investors have shown confidence in Oracle's performance, as reflected in its stock price and market capitalization. The company's strong financial position, coupled with its strategic initiatives, has attracted investor interest, and contributed to shareholder value.

In conclusion, Oracle Corporation is a leading technology company offering a comprehensive range of software, hardware, and cloud-based solutions. Its income statement

Myrtle Investment Strategies Myrtleinvstmentstrategies.com

reflects consistent revenue growth and profitability, driven by its strong market position and successful execution of its business strategy. The balance sheet indicates a solid financial position, with prudent management of assets and liabilities. Positive cash flows demonstrate Oracle's ability to generate cash through its core operations and support strategic investments. While the company faces competition and industry challenges, Oracle's strong market presence, customer base, and commitment to innovation position it well for continued success in the technology industry.

Analysis



Fundamental

Oracle Corporation's stock performance over the past few years has demonstrated a steady upward trend, reflecting the company's strong financial performance and market position. The stock has experienced periods of growth, punctuated by occasional pullbacks and consolidations, indicating market volatility and investor sentiment. One factor contributing to Oracle's impressive performance is its integration of artificial intelligence technologies. The company has strategically leveraged AI in its product offerings, including database management systems and cloud-based solutions, to enhance efficiency, security, and customer experience. AI-driven analytics have enabled Oracle to gain a competitive edge in the market.

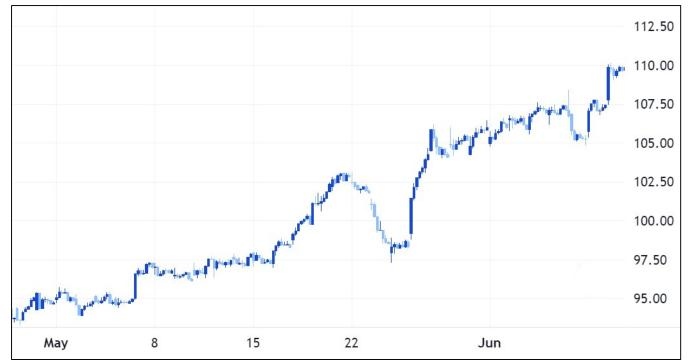
Oracle's use of AI extends beyond its products and services. The company has embraced AI in its internal operations, such as sales forecasting, customer relationship management, and supply chain optimization. This adoption has resulted in improved operational efficiency, cost savings, and better decision-making. AI has enabled Oracle to enhance its data analysis capabilities, providing valuable insights for businesses using its software and cloud solutions. By leveraging AI algorithms, Oracle can process vast amounts of data quickly, identify patterns, and generate actionable intelligence. This capability has helped businesses gain a competitive advantage and drive innovation. Oracle's commitment to AI research and development has fostered collaborations with leading academic institutions and technology partners. This collaborative approach has allowed the company to stay at

Myrtle Investment Strategies Myrtleinvstmentstrategies.com

the forefront of AI advancements and ensure the integration of cutting-edge technologies into its product offerings.

From a technical analysis perspective, Oracle's stock price has shown resilience during periods of market volatility, often finding support at key technical levels. Traders and investors use various technical indicators and chart patterns to identify entry and exit points, such as moving averages, trendlines, and support/resistance levels. The Relative Strength Index (RSI) and Moving Average Convergence Divergence (MACD) are popular technical indicators used to gauge Oracle's stock momentum and potential price reversals. These indicators, when combined with other chart patterns, help traders make informed decisions about buying or selling Oracle shares. Oracle's stock price is also influenced by fundamental factors, such as the company's financial performance, market trends, and industry developments. Traders and investors need to consider both technical and fundamental analysis to have a comprehensive understanding of the stock's potential future performance. It is important to note that no technical analysis tool or strategy guarantees accurate predictions of future stock price movements. Factors such as market sentiment, economic conditions, and unexpected events can impact Oracle's stock performance.

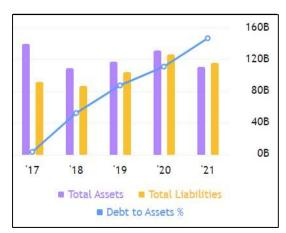
In conclusion, Oracle Corporation's stock has demonstrated a positive long-term trend, reflecting the company's strong financial performance and market position. The integration of artificial intelligence technologies across its product offerings and internal operations has contributed to its success. Traders and investors can use technical analysis tools, in combination with fundamental analysis, to gain insights into Oracle's stock performance and make informed investment decisions. However, it is essential to consider market dynamics and other external factors when assessing the future prospects of Oracle's stock.



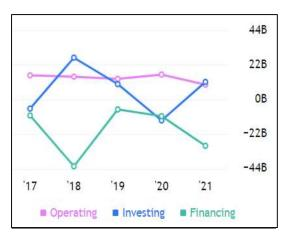
Myrtle Investment Strategies Myrtleinvstmentstrategies.com



Income Statements (Annual)



Balance Sheet (Annual)



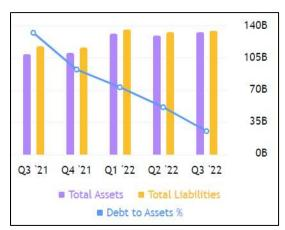
Cash Flow (Annual)

Technical

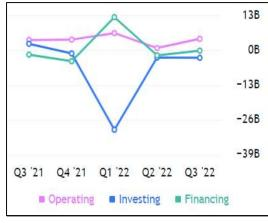
Myrtle Investment Strategies Myrtleinvstmentstrategies.com



Income Statements (Quarterly)



Balance Sheet (Quarterly)



Cash Flow (Quarterly)

Disclaimers

The content by Myrtle Investment Strategies is in no way a solicitation or offer to sell securities or investment advisory services. Myrtle Investment Strategies is not intended to be a source of professional advice. Our content is intended to be used and must be used for informational purposes only and this is not a place for giving or receiving financial advice, advice concerning investment decisions or tax or legal advice. It is very important to do your own analysis before making investment decisions. No Financial Advice Provided: Myrtle Investment Strategies provides general information and analysis related to investment strategies and financial markets. However, the information we provide should not be considered as personalized financial advice. We strongly recommend that you consult with a qualified financial advisor or professional before making any investment decisions. Each individual's financial situation is unique, and the content we provide may not be suitable for everyone. Accuracy of Information: While we strive to ensure the accuracy and timeliness of the information presented, Myrtle Investment Strategies does not guarantee the completeness, reliability, or accuracy of the information provided on our platform or in any other communication channels. Market conditions, economic factors, and other variables can change rapidly, and the information we provide may become outdated or inaccurate. We encourage users to verify any information before making any investment decisions. Risk and Losses: Investing in financial markets carries inherent risks, including the potential loss of capital. Myrtle Investment Strategies does not guarantee any specific investment outcomes or returns. The investment strategies we discuss or recommend may not be suitable for all individuals, and past performance is not indicative of future results. We strongly advise users to carefully consider their risk tolerance and financial goals before making any investment decisions. External Links and Third-Party Content: Myrtle Investment Strategies may provide links to external websites or include content from third parties. These external sources are beyond our control, and we do not endorse or take responsibility for the accuracy, reliability, or content of any external websites or third-party information. Users should exercise caution and conduct their own due diligence when accessing external links or relying on third-party content. Legal and Regulatory Compliance: Myrtle Investment Strategies operates within the legal and regulatory framework of the jurisdictions in which it operates. However, laws and regulations related to investments and financial markets can vary. The information we provide may not be applicable to or compliant with the laws and regulations of your specific jurisdiction. Users are responsible for understanding and complying with the relevant laws and regulations governing their investment activities. No Endorsement or Warranty: Any mention of specific investment products, services, or companies on the Myrtle Investment Strategies platform or in our communications should not be construed as an endorsement or recommendation. We do not provide any warranties or guarantees regarding the suitability, performance, or quality of any investment product, service, or company mentioned. Users should conduct their own research and due diligence before engaging with any investment products, services, or companies. By accessing or using the information provided by Myrtle Investment Strategies, you acknowledge and agree to the above disclaimers. These disclaimers are subject to change without notice. It is recommended to review them periodically for any updates.

Myrtle Investment Strategies Myrtleinvstmentstrategies.com